3RD NIMHANS ADVANCED MICROVASCULAR ANASTOMOSIS



EL BRAIN DISSECTION WORKSHOP



DEPARTMENT OF NEUROSURGERY & HUMAN BRAIN BANK NIMHANS, BENGALURU-560029

19TH- 22ND SEPTEMBER 2019

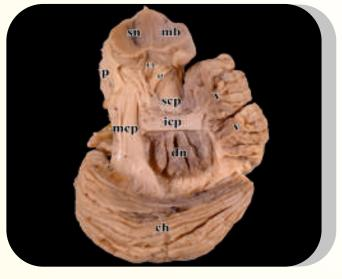
Guest of Honor- Prof. Atul Goel

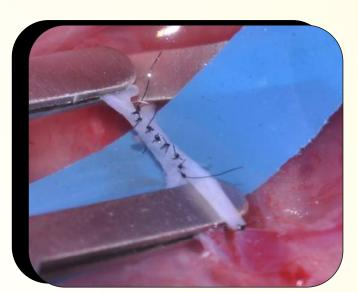
Visiting International Faculty Dr. Carlo Serra (University of Zurich Switzerland)

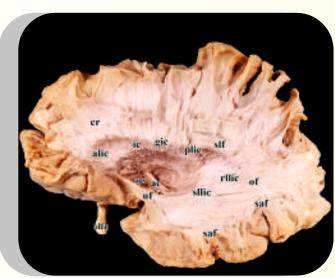
Visiting National Faculty

Dr. Abhidha Shah (KEM Mumbai)











COURSE COORDINATOR
DR. NUPUR PRUTHI

Course Patron Dr. Sampath S

CO-COURSE COORDINATOR
DR A R PRABHURAJ

CONTACT INFO: 9886124015, 8105512030, 8928840415 EMAIL: microneurosurgery.nimhans@gmail.com

Day 1: 19th September 2019

Introduction to course and suturing exercise demonstration, Practice on glove model and silicon tubes/ cadaveric vessels & Hands on training of end to end anastomoses on rat femoral artery

Day 2: 20th September 2019

Hands on training of side to side anastomoses on rat femoral artery, Endovascular training module

Day 3: 21th September 2019

Live surgery by Prof. Atul Goel & Hands on Brain dissection

Day 4: 22th September 2019
Hands on Brain dissection

Eligibility Criteria

- 1) Hands on training (microvascular anastomosis) previously attended hands on basic course at NIMHANS or other institutes
- 2)Hands on training (brain dissection)- Post MCh/ DNB Neurosurgery
- 3)Observer (microvascular anastomosis / brain dissection)- currently pursuing MCh/ DNB neurosurgery

COURSE FEES: (all inclusive of GST)

- FHands on (microvascular anastomosis + brain dissection)* Rs 14160/-
- FHands on (microvascular anastomosis only) Rs 9,440/-
- Flands on (brain dissection only)* Rs 7,080/-

- **Observer (brain dissection only) Rs 4,720/-

*Subject to availability of seats

Important Information

- **Accommodation available at Kabini guest house at NIMHANS at Rs 600/- per room per day Contact: 080-26995839
- Candidates are requested to bring their personal Instrument sets with them
- Last date of registration for the workshop is 05.09.2019
- Last date of cancellation is 30.08.2019 after which no refund will be provided

ACKNOWLEDGMENT: CENTRAL ANIMAL RESEARCH FACILITY, NIMHANS